

Project:		Type:
Drawn by:	Catalogue #:	Date:

# Individual Spec Sheet

# **LED WALL SCONCE - LINEAR**

36"

# **ORDERING INFORMATION**

Order code:

Model number: SVAN/15W/36IN/30K/CH/F/STD

UPC: 069549673496

Case quantity: 10

# **PHYSICAL DATA**

Size in. (mm): 36" (914 mm) **Housing finish:** Chrome Lens finish: Frosted Lens material: Polycarbonate

# PERFORMANCE DATA

Watts (W): 15 Volts (VAC): 120 Colour temp. (K): 3 000 Lumen output (Im): 1 221 Lumen per Watts (Im/W): 81 CRI: 90 Life L70 (h): 50 000 Beam angle (°): 120 THD (%): <15 Power factor: >0.9 Frequency (Hz): 60

Dimming: Forward and Reverse Operating temp. range: -20°C to 40°C (-4°F to 104°F)

# **COMPATIBLE DIMMERS**

Brand	Model
	DD 6

Diana	model	
LUTRON   PD-6WCL, DVCL-153P, CTCL-153P, DVCL-253P, AYCL-253P, DVRP-253P-W 300P. MACL-153P. RH703PTUTC		
COOPER	RRD-6NA-WH, AAL06, SCL03P	
LEVITON	6615, IPL06, 6674, DSL06-1LZ, DSM10-1LZ, IPE04-1LZ, DDMX1	

NOTE: The above table shows dimmers that have been tested and have demonstrated proper operation under normal conditions. Each installation being unique, various factors such as load, common neutrals or other electrical products on the circuit can, in certain instances, cause variance in system performance. Read and comply to the dimmer installation instructions. Consult dimming system annufacturer of additional support in operation. Starpor recommends to use dimmers designed for incandescent products discuss everations of the constraint of the products. Other dimmers designed for incandescent products may cause erratic operation. Some dimmers may require more than one product for stable operation. The maximum number of products is determined by the dimmer waitage rating with LEDs. Be careful, these dimmer shared elegency of the constraint of the









quick ship









dimmable fixture

damp location **ICES** 005





This lighting equipment complies with Canadian standard ICES-005 for use in residential applications Data is based upon tests performed in a controlled environment.

Actual performance can vary depending on operating conditions. Specifications are subject to change without notice.



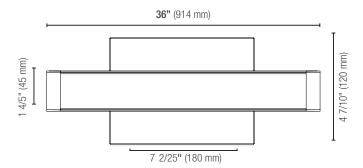
Typical colour temperature range: +/- 5 %

<sup>2</sup> Lumen values are derived from photometric testing. Initial lumens range: +/- 10 %

<sup>&</sup>lt;sup>3</sup> Life hours are derived from IESNA LM80-08 testing report and projected per IESNA TM-21-11 extrapolations



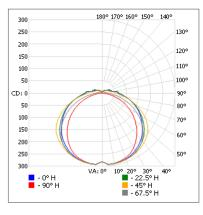
# **DIMENSIONS**



# PHOTOMETRIC DATA<sup>1</sup>

# 67349 • SVAN/15W/36IN/30K/CH/F/STD • 1 221.1 lm

# Polar candela distribution



#### **Zonal lumen summary**

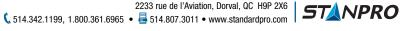
Zone	Lumens	% Fixture
0-30	241.2	19.7
0-40	407.8	33.4
0-60	773.0	63.3
60-90	331.8	27.2
70-100	219.4	18
90-120	86.6	7.1
0-90	1 104.8	90.5
90-180	116.3	9.5
0-180	1 221.1	100

#### Illuminance at a distance

	Center beam fc		Beam	width
1.7'	97.3		8.9'	5.1'
3.3'	25.8		17.4'	10.0'
5.0'	11.2		26.3'	15.1'
6.7'	6.26		35.2'	20.2'
8.3'	4.08		43.6'	25.1'
10'	2.81		52.6'	30.2'
	Vert. spread: Horiz. spread:	138.4° 112.9°		

Qty	Description	Price
I accept the specifica	ations of the luminaire configuration mentioned above.	
Name:		
Company:		
Signature:		Date:

Data is based upon tests performed in a controlled environment. Actual performance can vary depending on operating conditions. All products are subject to change or may be discontinued any time without notice.



<sup>&</sup>lt;sup>1</sup> Complete IES files available on our website.