COLLETTE

21%" RECTANGULAR UNDERMOUNT SINK

🛛 4220CIY

Undermount Sink

PRODUCT SPECS

- Vitreous china

- Front overflow hole

- Template and mounting hardware supplied

DIMENSIONS

Outer:

550mm W x 350mm D x 190mm H 21%" W x 13¾" D x 7½" H

Inner:

500mm W x 300mm D x 140mm H 195⁄8" W x 117⁄8" D x 5½" H

COMPLIANCE CERTIFICATIONS

Meets or exceeds the following: - IAPMO cUPC

- ASME A112.19.2 / CSA B45.1

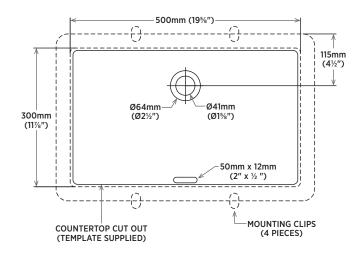
SHIPPING

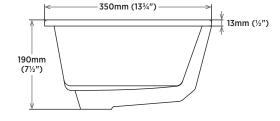
Cube	1.64
GW	25 lbs

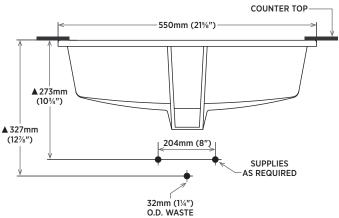


TO BE SPECIFIED Colour:

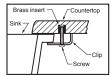
NOTES: Dimensions of fixtures are nominal and may vary within the range of tolerances established by ASME standard A112.19.2. These measurements are subject to change or cancellation. No responsibility is assumed for use of superseded or voided pages.







DETAIL OF MOUNTING CLIP



▲ Dimensions shown for location of supplies and "P" trap are suggested.

Note: