

(1) See Page 9.C.1 for **Optional Rigid/Swivel Spouts.** These spouts can ONLY be added to **SPOUT Option No. 9.** Note: Use this page front and back as a product submittal sheet. Flowrates are at 60 PSI. (2) See Page 9.C.2 for **Optional Swing Spouts.** These spouts can ONLY be added to **SPOUT Option No. 2.** Refer to www.specselect.com for individual models.

(3) This outlet can ONLY be added to **SPOUT Option No.'s 8 or 9.** (4) 120° Limited Swing Spout Available. Add Suffix **-LS.** Delta reserves the right (1) to make changes in specifications and materials, and (2) to change or discontinue models, both without notice or obligation. Dimensions are for reference only. See current full-line price book or www.specselect.com for finish options and product availability. (5) H & C Temperature Indicator Available, Add Suffix **-TI.**

Page 4.C.4



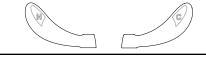
Approvals:

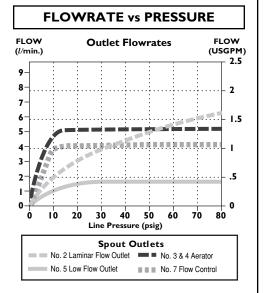
- CSA certified
- Complies to ASME A112.18.1
- Lever Handle No. 2, 3, 4, and 5 ADA Compliant and meets Handicapped Accessibility Standard ASME A117.1 of less than 5 lbs. operating force.
- IAPMO listed

(Contact Delta Representative for State and/or Local Approvals.)

HANDLE TEMPERATURE INDICATORS

 Add suffix "-TI" to Product Number for handle temperature indicators "H" (red), "C" (blue).
Available on handle options 2, 3, or 4 only.





See Page 9.C.I for additional optional spouts.

GOOSENECK SPOUT ASSEMBLY #8						
	"A"		"C"		"L"	
SPOUT/OUTLET	mm	in.	mm	in.	mm	in.
Gooseneck-Standard (R2) for outlets #2, 3, 4, 5, 6	114	4.5	104	4.I	170	6.7
Gooseneck-Standard (R2) for outlet #7	114	4.5	97	3.8	178	7.0

GOOSENECK SPOUT ASSEMBLY #9						
	"A"		"C"		"L"	
SPOUT/OUTLET	mm	in.	mm	in.	mm	in.
Gooseneck-Standard (R4) for outlets #2, 3, 4, 5, 6	152	6	124	4.9	146	5.8
Gooseneck-Standard (R4) for outlet #7	152	6	117	4.6	152	6.0

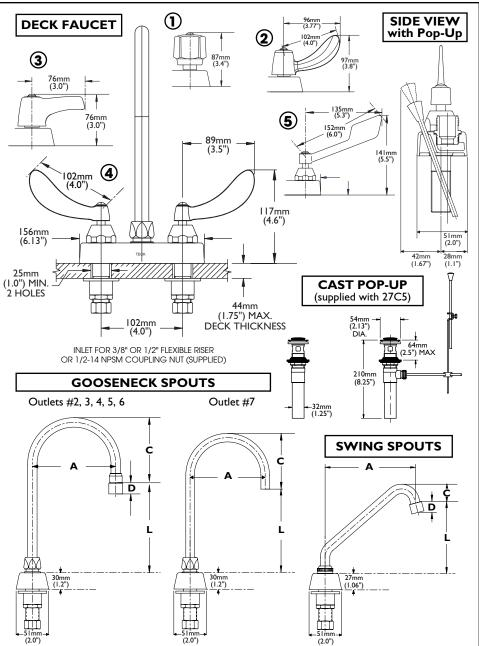
INLETS - 1/2" MIP/Coupling Nuts

Note: Measurements may vary ± 6mm (0.25")

Refer to www.specselect.com for individual models.

TECK®

Cast Deckmount Sink Faucets 4" Centers



See Page 9.C.2 for additional optional spouts.

"D"

mm 18

18

17

18

17

in.

0.69

0.69

0.67

0.69

0.67

OUTLET

NO.

2

4

5

6

SWING SPOUT ASSEMBLIES								
Spout		"A"		"C"		"L"		
No.	SPOUT TYPE	mm	in.	mm	in.	mm	in.	
1	8" Wallform Spout (S2)	206	8. I	15	0.6	130	5.1	
2	8" Tubular Spout (S5)	185	7.3	41	1.6	147	5.8	
3	6" Tubular Spout (S3)	140	5.5	38	1.5	107	4.2	

Add suffix "- LS" to Product Number for 120° Limited Swing	LIMITED SWING GOOSENECK

Note: Use this page front and back as a product submittal sheet.

DSP-27C/T4 & 5 Rev. A

Delta reserves the right (1) to make changes in specifications and materials, and (2) to change or discontinue models, both without notice or obligation. Dimensions are for reference only. See current full-line price book or www.specselect.com for finish options and product availability.